

WHO SAID STRONG CAN'T BE BEAUTIFUL?

With seemingly endless combinations of vibrant, versatile colors, patterns, and textures, Ralph Wilson Contract's diverse collection of high-performance, high style laminates helps you deliver truly inspired designs. Which means that no matter the job, whatever the challenge, your clients won't just get your best. They'll get ours, too.



WHERE GREAT DESIGN MEETS GREAT DESIGN SENSIBILITIES.

As a world-leading producer of decorative surfacing products,
Ralph Wilson* delivers a wide range of innovative laminate solutions and related
services. With products designed to expand your inspirational horizons, Ralph Wilson
takes pride in its ability to both meet your special needs and exceed the expectations of your
demanding clients.

Let your imagination run. We'll keep up. Ralph Wilson®

Custom laminates do more than add to your design, they help you realize countless possibilities. Whether it's a corporate identity, original artwork, or a theme environment, Ralph Wilson will help deliver the designs you need when you need them.

Because the best part of the cake is the icing. RalphWilson® Edgeband and Ralph Wilson® Decorative Edges

Ralph Wilson innovative edge solutions make putting a high-end finishing touch on your surfaces as simple as selecting a coordinating edge. Choose from Ralph Wilson Edgeband or three different styles of Ralph Wilson Decorative Edges to add the perfect finishing touch to cabinets, doors, tables, desks, and reception counters.

Edgeband: At last, an Edgeband solution that complements nearly 200 Ralph Wilson designs. Offering a smoother finish and higher heat resistance, Ralph Wilson Edgeband is a cost-effective design solution for all your commercial projects.

Edgeband is the perfect way to bring a professional level of completion to your cabinets, drawers, shelves, tables, furniture, fixtures, and countertops. No matter the project, there's an Edgeband solution that's sure to fit your design and your budget.

Decorative Edges: Ralph Wilson collection of Decorative Edges for laminates forever eliminates the dreaded brown seam line. Choose from three unique options to add the perfect finishing touch to tables, desks, and reception counters.

Customized to your specifications, Decorative Edges create a clean, finished look that easily and affordably transforms surface edges into sculpted architectural elements. Because the "wow" is in the details.

We don't believe in being fragile. Performance Options

From fire to chemical resistance to high-traffic or vertical writing surface needs, Ralph Wilson offers uniquely suited specialty surfaces that can handle the challenges of performance interiors. All of which not only deliver exceptional function, but also proven performance.



Fire Rated



Chemsurf



High Wear



Chalkboard



Markerboard



Doobloom


RALPH WILSON® CONTRACT LAMINATE

Designed specifically to meet the decor needs of commercial projects, this collection features colorways, finishes, and patterns that coordinate easily with the other materials you specify. All Premium Laminate designs also utilize AEON[™] Enhanced Performance technology, which has been proven to dramatically outperform traditional laminate for wear and scuff resistance. And this year, we introduce our new SoftGrain, a dense, woodgrain structure that is low gloss and soft to the touch. Subtle highlights of reflectivity randomly occur within the embossed grains, creating a sophisticated raw wood look. The collection also boasts two celebrated textures: FineGrain, with the realistic feel of polished wood and Linearity, a finely striated texture that looks as good on metals as it does on woods. To confirm pattern availability and size/type/finish options, please go to www.ralph-wilson.com.



COCOBALA

7938-38



7949K-18 ASIAN NIGHT



7960K-18 STUDIO TEAK



7944K-01 MADAGASCAR



7945K-18 XANADU


RALPH WILSON® CONTRACT LAMINATE





RALPHWILSON® HOME COLLECTION

Inspired by today's popular granite, marble and quartz looks, these designs are richly dimensional, realistically textured and intrinsically practical. And like all Wilsonart Laminates, they meet or exceed the industry standards for both residential and commercial use.





4925K-07 CALCUTTA MARBLE



4931-38 WHITE JUPARANA



4926K-07 BLACK ALICANTE

4932-38

GOLDEN JUPARANA



4927-38 CREMA MARFIL



4928-38 VENETIAN IVORY



4929-38 BORDEAUX JUPARANA



4930-38 VENETIAN ALE

NEW RALPHWILSON HOME COLLECTION INSPIRATIONS AVAILABLE IN AUGUST



4948K-22 BRECCIA NOUVELLE



4951K-22 **BRECCIA**



4952K-22 TYPHOON ICE



4953K-22 TYPHOON GOLD



4954K-22 ITALIAN WHITE di PESCO



4955K-22 CAFÉ di PESCO



4956K-22 GOLDEN LIGHTNING



4957K-22 MOCHA FANTASTICO



4958K-22 CHOCOLATE BROWN GRANITE



4959K-22 MADRE PEROLA



7972K-12 TRUSS MAPLE



7973K-12 OLD MILL OAK

RALPHWILSON' FACTORY SPECIALS

Factory Specials are made to order and require a bit more lead time, but pay off in the uniqueness of their patterns and finishes.







BLACK

D495K-18



D91K-18 SLATE GREY



D90K-18 NORTH SEA



D381K-18 FASHION GREY



DESIGNER WHITE



7943K-12 COLOMBIAN WALNUT



HAMPTON WALNUT



7957K-12 ZANZIBAR




7946K-12 **BRAZILWOOD**



7919K-12 AMBER CHERRY

RALPHWILSON® HD® HIGH DEFINITION® LAMINATE

A fusion of beauty and state-of-the-art technology, RalphWilson HD High Definition Laminate is the hardest wearing RalphWilson Laminate yet designed. Featuring our AEON*Enhanced Performance technology, the collection's rich depth and dimension of designs and textures make for exceptional environments that last.





1859K-55 GOLDEN TRAVERTINE



1869K-55 SALENTINA ARGENTO



1860K-55 ROMAN LIMESTONE



1865K-55 SALENTINA GRIGIO



1861K-55 TUSCAN LIMESTONE



1866K-55 SALENTINA ROSSO



1862K-55 CORINTHIAN LIMESTONE



1867K-55 PERLA PIAZZA



1863K-55 BAINBROOK GREY



1864K-55 SALENTINA NERO



1868K-55 AGED PIAZZA

NEW RALPHWILSON HD INSPIRATIONS



1870K-55 COSMOS GRANITE



1871K-35 GOLDEN ROMANO



1872K-35 BIANCO ROMANO



1873K-35 FLORENCE GOLD



1874K-35 WINTER CARNIVAL



1875K-35 SUMMER CARNIVAL







PRODUCT REFERENCE CHART

D.4.010	N=====================================		
BASIC	VERTICAL Type 335	POSTFORMING Type 350	GENERAL PURPOSE Type 107
Availability	Most colors and designs		
Attributes	Costs less and can be postformed	Ideal for seamless bends/curves	Thickest and most impact resistant
Intended Uses	Cabinet doors, walls, and drawer panels	Counters, desktops, cabinet and drawer panels	Work surfaces, counters, desks, tables, doors
BASIC	RALPH WILSON® HD® HIGH DEFINITION® LAMINATE Type 376		
Availability	58 Designs		
Attributes	Optical dimensionality plus increased wear resistance. Postformable.		
Intended Uses	Residential applications and many commercial applications including countertops, work surfaces, checkout counters, and tabletops		
PERFORMANCE	CHEMSURF® CHEMICAL-RESISTANT Type 390		
Availability	Most colors and designs		
Attributes	Postformable		
Intended Uses	Laboratory casework and counters, hospital tabletops, photographic darkrooms, nurses' stations, physician and dentist examination rooms		
PERFORMANCE	FIRE-RATED Type 604	FIRE-RATED Type 605	FIRE-RATED Type 607
Availability	Most colors and designs (check availability on www.ralphwilson.com) – Fire-Rated backers also available, Types 264 and 266		
Attributes	Class I, A fire rating – Not postformable		
Intended Uses	Casework and cabinets, interior doors, wainscoting, wall panels and dividers in areas such as airports, hospitals, office buildings, and schools		
PERFORMANCE	HIGH WEAR Type 335HW	HIGH WEAR Type 350HW	HIGH WEAR Type 107HW
Availability	Most colors and designs—solids and dark woodgrains may vary slightly, request lab samples		
Attributes	Enhanced abrasion/scuff resistance. Meets NEMA requirements for High-Wear Laminate. 335 and 350 are postformable		
Intended Uses	Checkout counters; restaurant, fast food, and bank fixtures; institutional furniture, countertops, wainscoting, and wall panels		
PERFORMANCE	MARKER BOARD Type 136		
Availability	1573 Frosty White, 4 x 8 and 4 x 12		
Attributes	Thickest and most impact resistant		Thinner, costs less
Intended Uses	Presentation areas, schools, conference rooms, planning centers and offices, children's furniture, nursery school and day care applications		
PERFORMANCE	CHALKBOARD Type 137		
Availability	4623-38—Graphite Nebula, 4 x 8 only		
Attributes	Use with conventional chalkboard chalk		
Intended Uses	Presentation areas, schools, conference rooms, planning centers and offices, children's furniture, nursery school and day care applications		



